## **Survey Results for Admin Services Supplementary**

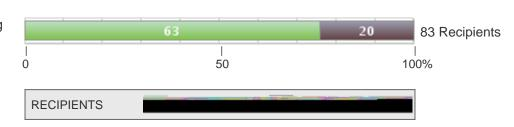
Included Response Periods: 2017 Spring Admin Services Prelim

Compare Results By: No Grouping


## Overall Summary

Total Survey Recipients: 83

Response Rate for 2017 Spring Admin Services Prelim

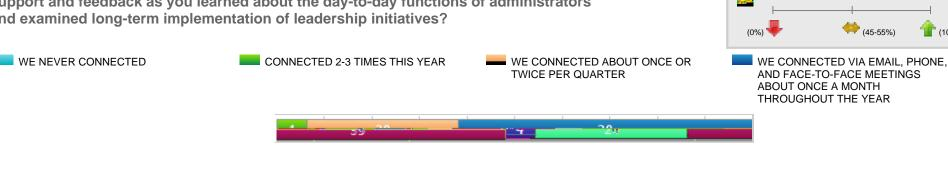






## **Detailed Question Results**

To what degree was your fieldwork coach able to provide you support and feedback as you learned about the day-to-day functions of administrators and examined long-term implementation of leadership initiatives?



Overall

**OVERALL AVERAGE: 85%** 

AND FACE-TO-FACE MEETINGS ABOUT ONCE A MONTH THROUGHOUT THE YEAR